

Arizona

Barbering and Cosmetology Board

Nail Technology

Candidate Handbook

Examination Content/CIBs Developed and Owned© by: National-Interstate Council of State Boards of Cosmetology ("NIC")

Rev. 9/2024

Contents

Quick Reference	3
Application Process	4
Introduction	5
State Licensure Requirements	5
Examination Fees	5
Refund Policy	6
Special Accommodations	6
PCS Account Set-Up	6
PCS Registration	7
Logging into your Homepage	8
Registration Status	8
Registration Approval Process	9
Examination Scheduling	9
Reprinting Documents	10
Examination Scheduling	10
Theory Examination Scheduling	10
Written Practical Examination Scheduling	10
Examination Day Requirements	11
General Examination Policies	12
Examination Results	12
Change of Information	13
Formal Complaints	13

Quick Reference

STEP ONE: READ CANDIDATE HANDBOOK

Register for Examinations with PCS

STEP TWO: TAKE EXAMINATIONS

Upon approval, schedule and take Written Practical and Theory Examinations with IQT

STEP THREE: Apply for Licensure with the Arizona State Board

• Once you pass your examinations, apply for your license.

Contact Information

Professional Credential Services (PCS)

Email: cosandbar@pcshq.com
Website: http://www.pcshq.com
Customer Service: (888) 822-3272

Arizona Barbering and Cosmetology Board

Regular Mailing Address 1740 W Adams Suite #4400 Phoenix, Arizona 85007

Telephone: (480) 784-4539 ext. 240

Website: www.bcb.az.gov Email: azboard@azboc.gov

Scheduling Theory and Written Practical

Iso-Quality (IQT), owned and operated by Prometric

www.IQTTesting.com

Toll-Free Telephone Support: (866) 773-1114 or **Email:** SMT-OperationsTeam@prometric.com

Application Process

Candidate reviews license and examination requirements in Candidate Handbook available at http://www.pcshq.com

Candidate completes an online registration with PCS at http://www.pcshq.com

PCS reviews completed registration and approves candidate for the written practical and theory examinations.

PCS emails candidate Written Practical and Theory Authorization to Test Letter (ATT)

Candidate schedules a test date and location with IQT, owned and operated by Prometric

Candidate takes the examinations

PCS emails score notices to candidates within 10 business days after the exam.

PCS electronically notifies Arizona State Board Office when candidates has met the examination requirements for licensing.

Candidate applies for licensure with the Arizona
Barbering and Cosmetology Board at
http://www.bcb.az.gov

Arizona State Board issues license to candidate

Introduction

The Candidate Handbook is intended to help you to prepare and to understand the processes and procedures for applying for Licensure and for scheduling your examination(s). The Arizona Barbering and Cosmetology Board (the "Board") is responsible for licensing and regulating the profession of Nail Technology in the State of Arizona. The Board has contracted with Professional Credential Services ("PCS") to provide administrative examination services. The Board, through PCS, will exclusively use the National-Interstate Council of State Boards of Cosmetology ("NIC") examinations. The State Board will have the final authority to approve the issuance of a license.

State Licensure Requirements

Eligibility Requirements for Licensure (Apply with the state after passing all required examinations)

- 1. Submits to the board an application for a nail technician license on a form supplied by the board.
- 2. Does either of the following:
 - (a) Completes and receives appropriate credits for at least two years of high school education or its equivalent as prescribed by the board in its rules and submits satisfactory evidence that the person is at least sixteen years of age.
 - (b) Submits to the board satisfactory evidence that the person is at least eighteen years of age.
- 3. Submits to the board satisfactory evidence of either of the following:
 - (a) That the person graduated from a nail technology school in another state or country that had at the time of the person's graduation substantially the same requirements as this state for schools licensed by the board.
 - (b) That the person completed a nail technician course consisting of at least six hundred hours of training in a school licensed by the board.
- 4. Pays the prescribed fees for a nail technician license.
- 5. Passes the examination for a nail technician license.

Reinstatement

If you wish to reinstate your expired Arizona license, please contact the Arizona State Board office at (602) 542-4498 or visit www.bcb.az.gov.

Examination Fees

Examination Type	First Time Fees	Re-Exam Fees
Nail Technology Theory & Practical	\$ 177.00	\$ 177.00
Nail Technology Theory	\$ 100.00	\$ 100.00
Nail Technology Practical	\$ 77.00	\$ 77.00

Fees may be paid online with a credit card (Master Card, Visa, or Discover). Your registration **will** not be considered complete until payment has been received.

! You must take the examinations within one calendar year of your registration date with PCS, or the examination fees are no longer valid.

Refund Policy

Please carefully review this handbook and your state laws, rules, and regulations prior to making payment. **All fees are non-refundable.**

! Candidates are especially encouraged to carefully review licensing requirements PRIOR to completing an online registration with PCS. If testing is not required fees are non-refundable.

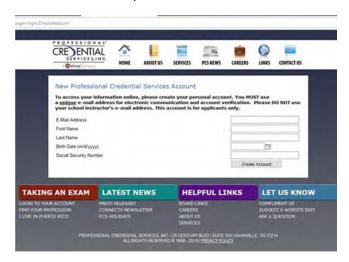
Special Accommodations

If you require special accommodations under the Americans with Disabilities Act, you must submit an ADA Request Form along with supporting medical documentation. This form will be made available when filling out the online application.

PCS Account Set-Up

Before you are able to complete an online registration with PCS, you must first become a registered user within the website. To do so, please follow the steps below.

- 1. Go to www.pcshq.com
- 2. Click Applicants & Candidates
- 3. Click Cosmetology & Barbering
- 4. Click Arizona
- 5. Click **Create an Account** (First Time)
- 6. Creating a PCS Account (first time users only); enter valid, unique email address, your first and last name, date of birth, and Social Security number.
- 7. Click Create Account
- 8. Check your email account for a PCS system generated email.
- 9. Click link in email to verify account information and create PCS password.
- 10. Click **Enable Account**
- ! A unique email address must be provided to create a PCS Account (i.e. more than one user cannot provide the same email address).



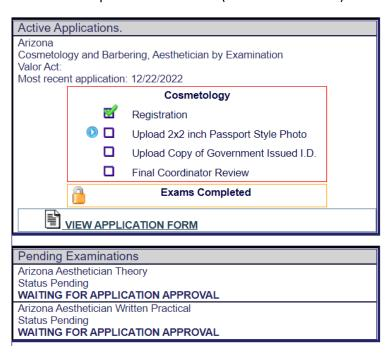
PCS Registration

Once you have created your PCS account, you are then ready to complete the online application. To do so, please follow the steps below.

- 1. Go to http://www.pcshq.com
- 2. Click Client Portal
- 3. Enter email address and password
- 4. Click Log In
- 5. Click the PCS Logo to return to the Homepage



- 6. Click Applicants & Candidates
- 7. Click Cosmetology & Barbering
- 8. Select Arizona
- 9. Click the Pre-register and pay for your Exams (after you logged in) link at Step 3
- 10. You are now in the online application; select appropriate license type (i.e., Cosmetology).
- 11. Continue with online application until all required fields have been completed.
- 12. Choose the examinations you wish to take.
- 13. Select Payment Option.
- You must complete the online application using your legal name the name which appears on your current government issued photo identification (i.e. Driver's License).



PCS Candidate Homepage

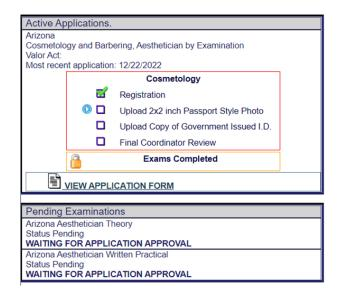
Logging into your Homepage

- 1. Go to http://www.pcshq.com
- 2. Click Client Portal
- 3. Enter email address and password
- 4. Click Log In



Registration Status

You may check the status of your online registration 24/7 by logging into your PCS account. As items are received, green checkmarks will appear under the registration.



Registration Approval Process

Once an online registration has been completed, PCS will review and forward a notification to IQT regarding your written practical and theory examinations.

Exam Notification

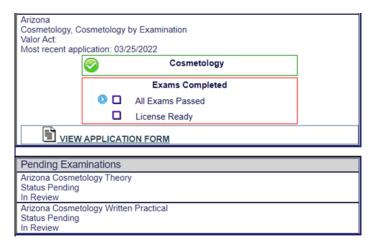
Once you have been approved, PCS will forward the following notifications via email.

- 1. A Theory Authorization to Test (ATT) letter will be sent via email within one business day.
- 2. A Written Practical Authorization to Test (ATT) letter will be sent via email within one business day.

! If you do not receive any emails within the time frame listed above, it is **your responsibility** to check your PCS account and reprint this information. If you are unable to access your account, it is **your responsibility** to contact PCS at (888) 822-3272.

How do I know if my registration is approved?

If a registration has been approved, a green check will appear in the Final Review Box under Active Applications.



Examination Scheduling

Theory and Written Practical Examination Scheduling


Once you have received your ATT letter(s), you must contact Iso-Quality (IQT), owned, and operated by Prometric, to schedule your written practical and theory appointment(s). Upon receipt of your ATT Letter, you must follow the specific directions listed on the ATT to take the examination(s). Log in to the website at www.IQTTesting.com. Select SCHEDULE/RESCHEDULE AN EXAM and follow the prompts given for each screen. You can also contact Toll-Free Telephone Support at (866) 773-1114 or email at SMT-OperationsTeam@prometric.com.

Reprinting Documents

You may reprint information concerning your examinations, payment receipts, and/or scores by logging into your Homepage

Example:

- Click the **Print Score Notice** option next to the item you wish to reprint.
- Click the **ATT Letter** option next to the item you wish to reprint



Click the Reprint option next to the item you wish to print.



Examination Rescheduling

Rescheduling Policy

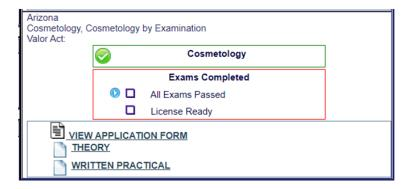
You may reschedule your written practical and/or theory examination without forfeiting your fee by contacting IQT at least 6 business days prior to your scheduled date. Fees will be forfeited if you attempt to reschedule in six or less days prior to your scheduled examination. Please call 866-773-1114 to cancel or reschedule your examination. If you cancel your exam the fees will be forfeited.

If you fail your written practical and/or theory exam and wish to reschedule, please wait until you have received your Official Score Notice from PCS by email before paying the rescheduling fee. Please allow at least 10 business days.

If you have missed, canceled, or failed an examination, please email cosandbar@pcshq.com to have the account reset for re-exam payment. If you have failed an examination, you may reschedule online.

- To reschedule your written practical examination, click Written Practical under the Active Applications box.
- To reschedule your theory examination, click Theory under the Active Applications box.

! DO NOT SELECT REGISTRATION FROM YOUR SHOPPING CART



If you have paid to reschedule your exam and have not received an email notification from PCS within 5 business days of submission, please contact PCS immediately at cosandbar@pcshq.com.

Inclement Weather Policy

In the event of inclement weather or similar emergency, a scheduled examination may be canceled or delayed. However, this decision is made only in rare instances and at the discretion of IQT. If a test center is open for testing, and you choose not to appear for your scheduled examination, your fee will be forfeited. You will have to reschedule your appointment and resubmit the appropriate fee to PCS. If you have reason to question whether a center will be closed due to an emergency, please call IQT for inquiries regarding the written practical and theory examinations.

Examination Day Requirements

What do I need to take with me to the examination?

• Government Issued ID – must be a current, non-expired government-issued photo ID with a signature (see below)

! If you fail to bring these items, you will not be permitted to test, and a rescheduling fee will be required.

Acceptable Forms of Identification

Current, non-expired Government Issued ID - must be listed under the name in which you applied.

Photocopies will not be accepted

- State issued Driver's License
- State issued Identification Card
- US Government issued Passport
- US Government issued Military Identification Card
- US Government issued Alien Registration Card
- ! Student ID and employment ID are NOT acceptable forms of Identification.
- ! If you fail to bring proper identification or your names do not match, you will not be permitted to test, and a rescheduling fee will be required.

Arrival

! You must arrive at the test center at least thirty (30) minutes prior to your examination for registration. If you arrive past your examination time, you will not be permitted to test, and a scheduling fee will be required.

General Examination Policies

Security Policy

Suspected security breaches during the theory or written practical test administrations, such as an act of impersonation, creating a disturbance, giving, or receiving unauthorized information or aiding other candidates, attempting to remove test information by any means, possessing prohibited materials may be sufficient cause to dismiss you from the examination site or to invalidate or cancel your scores. Suspected breaches may be identified by observation or suspicion by the test center staff or may be evidenced by subsequent statistical analysis of examination materials. PCS reserves the right to investigate each incident of misconduct and will report such incidents directly to the Board. The Board will make all final decisions on examination score invalidations or cancellations. **No visitors, guests or children are allowed in the test center.**

Copyrighted Examination Questions

All test questions are the express copyrighted property of NIC. It is forbidden under federal copyright law to copy, reproduce, record, distribute or display these test questions by any means, in whole or in part. Doing so may subject you to severe civil and criminal penalties, including prison incarceration and/or fined up to \$250,000 for criminal violations.

Prohibited Items

No food, beverages, purses, notebooks, magazines, backpacks, briefcases, hats, caps, reference books, or electronic devices such as cameras, computers or computerized devices, iPods, radios, recording devices, portable fax machines, cellular telephones, calculators, watches, reproduction equipment, smoking or the use of tobacco are strictly prohibited in the examination room. Failure to comply with any of these conditions will result in you being dismissed immediately and your actions reported to the proper authorities. PCS is not responsible for <u>any</u> personal items brought to the examination site.

Environmental Distracters

Although every attempt is made to provide a quiet and comfortable test environment, noise and room temperature may be an unforeseen and unavoidable distracter. It is suggested that you wear the type of clothing that would allow you to adapt to a cooler or warmer climate at the testing site.

Examination Results

Score Notices

An unofficial pass or fail notice will be provided to you by IQT after you take the written practical and theory examinations. An official score notice will be emailed to you at least 10 business days after your examination date. If you do not receive an email within this time frame, you may print a score notice by logging into your PCS account.

State Score Requirements

The minimum score required to pass both the theory and written practical examination is 75. If you fail an examination, PCS will provide a strength and weakness report (located at the bottom of the score notice) and information on how to re-apply online.

Once all required examinations have been passed, PCS will electronically notify the Arizona Board office of your status.

You must apply with the Arizona State Board for your license. When the state receives your passing scores, you will be issued a license if you meet the requirements on page 5.

Change of Information

If you need to update your information on your account (i.e., name corrections, date of birth, Social Security number), please upload supporting documentation to your account. You must provide a copy of your marriage certificate, divorce decree or other court documentation confirming your name change.

- Driver's License (Change address, Date of Birth)
- Social Security Card (Change SS#)
- Birth Certificate (Change Date of Birth)

Formal Complaints

If you have a complaint regarding any aspect of the registration and examination process, examinations must be emailed to PCS within 48 hours of the incident. The written complaint must include the following information:

- First and Last Name
- Last four digits of Social Security Number
- State in which you are applying for a license
- Examination Date & Location if applicable

Send Complaint to:

Professional Credential Services Inc. - <u>cosandbar@pcshq.com</u>

Complaint Review Process

Upon receipt of your complaint, PCS will confirm receipt within 48 hours. After a thorough review, a reply will be sent to you within 15-20 business days.

National Nail Technology Theory Examination CIB

Effective July 01, 2020

Table of Contents

CANDIDATE INFORMATION BULLETIN (CIB)	2
IMPORTANT INSTRUCTIONS	2
General	2
Standardized Administration	3
Prohibited Items	3
NAIL TECHNOLOGY THEORY EXAMINATION CONTENT OUTLINE	4
Domain Details	4
NATIONAL NAIL TECHNOLOGY THEORY EXAMINATION SAMPLE QUESTIONS	7
NATIONAL-INTERSTATE COUNCIL OF STATE BOARDS OF COSMETOLOGY (NIC) REFERENCES	9
Standard	9
Supplemental	10



CANDIDATE INFORMATION BULLETIN (CIB)

EXAMINATION CONTENT AND IMPORTANT INSTRUCTIONS

Please visit your official examination provider website OR www.nictesting.org for the most current bulletin prior to testing.

The National Nail Technology Theory Examination is a licensure examination for Nail Technology, developed by the National-Interstate Council of State Boards of Cosmetology (NIC).

This bulletin contains IMPORTANT INFORMATION regarding National Nail Technology Theory Examination content and references.

The time allowed for this examination is 90 minutes.

PLEASE REVIEW ALL INFORMATION CAREFULLY.

For each NIC National Theory Examination, there are multiple parts to every Candidate Information Bulletin (CIB):

- Important Instructions and Examination Content Domain Sections This provides information and guidelines related to administration of the Theory examination and information about the scope of content covered in the examination.
- **References** This provides a list of references used to develop and support the content covered in NIC examinations. References will be the same across exam types for each exam.

BE CERTAIN TO REVIEW ALL PARTS OF THIS NIC EXAMINATION CIB CAREFULLY!

IMPORTANT INSTRUCTIONS

General

- Do not leave the examination area without permission. Permission must be obtained to leave the examination area for any reason, including restroom usage or at the completion of the examination. *Picture ID is required for re-entry into the examination.*
- All examinations are administered in a testing environment.

Standardized Administration

Due to standardization of the NIC National Examinations, proctors and examiners are required to adhere to the following standards:

- With the exception of verbal instructions, proctors and examination administration personnel are NOT allowed to speak with candidates.
- If a candidate experiences an emergency situation, they may notify the proctor by raising their hand.

Prohibited Items

- The following provides examples of materials and actions that are prohibited in the examination room during the examination administration:
 - Possession of cellular phones, watches (of any kind), pagers, tablets, computers, projectors, cameras, or any other electronic or recording devices, printed materials, or handwritten notes.
 - Purses, bags, coats, hats, and any other personal items not directly needed to complete the examination, are not allowed.
- Communicating to other candidates or any examiner.
- Exhibiting disruptive behavior. The above referenced items or actions are not an exhaustive list.

Failure to comply with any of these conditions or exhibiting ANY behavior that suggests an effort to cheat will result in immediate dismissal from the examination and the candidates' actions reported to the proper authorities.

NAIL TECHNOLOGY THEORY EXAMINATION CONTENT OUTLINE

Domain Details

The following outlines the scope of content covered by the NIC National Nail Technology Theory Examination. The percentages represent the percentage of items from each domain. The examination contains 110 items, of which 100 items are weighted and contribute to the candidate's final score.

- I. Scientific Concepts Infection Control and Safety Practices (15%)
 - A. Identify how disease and infection are caused and transmitted
 - B. Recognize and utilize infection control principles
 - 1. Levels of infection control
 - 2. Process of infection control (e.g., dispensing products, disposal of materials)
 - C. Apply blood exposure procedures
 - D. Identify adverse reactions to products or services
 - E. Utilize Safety Data Sheets (SDS)
 - F. Identify ways to prevent work injuries (e.g., ventilation, ergonomics)
- II. Scientific Concepts Anatomy and Physiology (15%)
 - A. Identify functions, parts, and structure of the:
 - 1. nails
 - 2. skin
 - B. Recognize disorders and diseases of the:
 - 1. nails
 - 2. skin
 - C. Recognize signs and symptoms of disorders, diseases, and conditions of the:
 - 1. nails
 - 2. skin

- D. Identify bones of the:
 - 1. arms and hands
 - 2. legs and feet
- E. Identify muscles and recognize their functions in the:
 - 1. arms and hands
 - 2. legs and feet
- III. Scientific Concepts Chemistry of Nail Products (10%)
 - A. Explain purpose and effects of product ingredients
 - B. Recognize interaction between chemicals
 - C. Recognize physical changes
 - D. Recognize chemical reactions
- IV. Nail Technology Procedures Client Consultation and Documentation (5%)
 - A. Identify elements of a client consultation and documentation
 - B. Evaluate condition of client's nails and skin
 - C. Recognize conditions that would prohibit service (contraindications)
 - D. Determine services or products
- V. Nail Technology Procedures Nail Service Tools (8%)
 - A. Identify purpose and function of:
 - 1. Nail equipment (e.g., electric file, pedicure basin)
 - 2. Nail implements (e.g., nail clippers, cuticle pusher)
 - 3. Nail supplies and materials (e.g., cotton, buffer)
 - 4. Nail products (e.g., polish, lotion)
 - B. Follow practices for safe use of tools
- VI. Nail Technology Procedures Nail Service Preparation (5%)
 - A. Perform set-up of work station service area
 - B. Perform client and practitioner sanitation
- VII. Nail Technology Procedures Manicure and Pedicure Services (18%)
 - A. Perform procedures for basic manicure and/or pedicure service

	2.	Soak
	3.	Cuticle maintenance
	4.	Cleanse nails
	5.	Buff nails
	6.	Exfoliate
	7.	Perform basic massage a. Identify mechanics of massage movements i. Effleurage ii. Petrissage iii. Friction iv. Tapotement b. Recognize effects of massage types i. Effleurage ii. Petrissage
		iii. Friction
		iv. Tapotement
	8.	Completion of service
	ecog 1.	nize purpose and procedures for add-on services Paraffin
	2.	Masks and essential oils
	3.	Gel polish
VIII. Nail Tech		Thermal (e.g., stone, towel) ogy Procedures - Perform Application Maintenance and Removal or Nail Enhancement Services (20%)

Trim and shape nails

- A. Nail tip
- B. Acrylics
- C. Light-cured gels
- D. Powder dip
- IX. Nail Technology Procedures Perform Post-Service Procedures (4%)

NATIONAL NAIL TECHNOLOGY THEORY EXAMINATION SAMPLE QUESTIONS

The following sample questions are similar to those on the NIC National Nail Technology Theory Examination. Each question is followed by four answer options. Only one option is correct. Correct answers (keys) are listed along with the sample questions.

- 1. Pumice stone is used in pedicuring as
 - A. an abrasive.
 - B. a bleach.
 - C. a lubricant.
 - D. an astringent.
- 2. What is the FIRST step in performing a manicure?
 - A. Shape the nails
 - B. Soften the cuticles
 - C. Clean under free edge
 - D. Remove old polish
- 3. Where should all manicuring cosmetic supplies be kept when not being used?
 - A. On a clean shelf
 - B. On the manicuring table
 - C. In a clean manicuring kit
 - D. In clean, closed containers
- 4. Which one of the following is a condition in which the cuticle splits around the nail?

	A. Hangnails
	B. Pterygium
	C. Onychophagy
	D. Onychorrhexis
5.	Nerves and blood vessels are found in the nail
	A. bed.
	B. wall.
	C. plate.
	D. grooves.
6.	An antiseptic is used in manicuring to
	A. bleach the nails.
	B. treat minor cuts.
	C. smooth corrugated nails.
	D. give the nails a high sheen.
7.	After each use, manicuring implements should be
	A. wiped with a towel.
	B. wiped with a tissue.
	C. cleansed and disinfected.
	D. placed in dry storage.
8.	For which one of the following are oil manicures recommended?
	A. Leuconychia
	B. Split nails
	C. Brittle nails
	D. Prevention of infection
9.	What is the actively growing part of the nail?
	A. Lunula
	B. Matrix

- C. Mantle
- D. Free edge
- 10. What should be applied to a split in the nail before wrapping it?
 - A. Top coat
 - B. Base coat
 - C. Adhesive glue
 - D. Nail hardener

Answer Key		
Item	Item Key	
1	Α	
2	D	
3	D	
4	Α	
5	Α	
6	В	
7	С	
8	С	
9	В	
10	С	

NATIONAL-INTERSTATE COUNCIL OF STATE BOARDS OF COSMETOLOGY (NIC) REFERENCES

This list provides the references used to develop and support the content covered in the NIC National Nail Technology examinations. References will be the same across exam types for each exam. Candidates are responsible for using these most updated versions of references, as these editions were used to reference test material.

Standard

Milady Standard Nail Technology 8th Edition + Foundations

Copyrighted 2020

2020, 8th Edition

ISBN: 9780357446867

Contact: Info@Milady.com www.Milady.com

Pivot Point Fundamentals: Nails, (101N - 107N); ©2022 Pivot Point International, Inc.

Copyrighted 2022

1st Edition, 1st Printing, December 2022

ISBN 978-1-957642-06-2

Pivot Point International, Inc. https://www.pivot-point.com/shop/

Contact: info@pivot-point.com; 847-886-0500, Ext. 7399

Tammy Taylor Guide to Manicuring and Advanced Nail Technology - Edition III

Copyrighted 2022

2022, Edition III

ISBN: 978-0-578-25977-2 (Instructor) ISBN: 978-0-578-25978-9 (Student)

Tammy Taylor Nails, Inc. Established 1983 www.tammytaylornails.com

Contact: Education@tammytaylornails.com; 800-938-2669 Ext. 323

Today's Class: Nail Technician

Copyrighted 2016

2016 Edition

Melior, Inc. https://www.todaysclass.com/index.html

877-224-0435

Supplemental

Nails - Exhibits of Art

Copyrighted 2007

2007, 1st Edition

CLIC International 2014

Salon Fundamentals Nails

Copyrighted 2013

2013, 1st Edition, 10th printing, June 2013

Pivot Point International, Inc. www.pivot-point.com

Contact: info@pivot-point.com; 847-886-0500, Ext. 7399

Salon Fundamentals Nails

Copyrighted 2011

2011, 1st Edition, 7th Printing, October 2011

Pivot Point International, Inc. www.pivot-point.com

Contact: info@pivot-point.com; 847-886-0500, Ext. 7399

Copyright 2020 National-Interstate Council of State Boards of Cosmetology, Inc.

National Nail Technology Written Practical Examination CIB

Effective: July 01, 2020

Contents

CANDIDATE INFORMATION BULLETIN (CIB)
IMPORTANT INSTRUCTIONS
General
Standardized Administration
Prohibited Items
NAIL TECHNOLOGY WRITTEN PRACTICAL EXAMINATION CONTENT OUTLINE
Domain Details
NATIONAL NAIL TECHNOLOGY WRITTEN PRACTICAL EXAMINATION SAMPLE QUES-
TIONS
NATIONAL-INTERSTATE COUNCIL OF STATE BOARDS OF COSMETOLOGY (NIC) REF-
ERENCES
Standard
Supplemental



CANDIDATE INFORMATION BULLETIN (CIB)

EXAMINATION CONTENT AND IMPORTANT INSTRUCTIONS

Please visit your official examination provider website OR www.nictesting.org for the most current bulletin prior to testing.

The National Nail Technology Written Practical Examination is a licensure examination for Nail Technology, developed by the National-Interstate Council of State Boards of Cosmetology (NIC).

This bulletin contains IMPORTANT INFORMATION regarding National Nail Technology Written Practical Examination content and administration for core services and additional sections and references.

The time allowed for this examination is 120 minutes.

PLEASE REVIEW ALL INFORMATION CAREFULLY.

For each NIC National Written Practical Examination, there are multiple parts to every Candidate Information Bulletin (CIB):

- Important Instructions and Examination Content Domain Sections This provides information and guidelines related to administration of the Written Practical examination and information about the scope of content covered in the Written Practical examination.
- References This provides a list of references used to develop and support the content covered in NIC examinations. References will be the same across exam types for each exam.

BE CERTAIN TO REVIEW ALL PARTS OF THIS NIC EXAMINATION CIB CAREFULLY!

IMPORTANT INSTRUCTIONS

General

- Do not leave the examination area without permission. Permission must be obtained to leave the examination area for any reason, including restroom usage or at the completion of the examination.

 Picture ID is required for re-entry into the examination.
- All examinations are administered in a testing environment.

Standardized Administration

Due to standardization of the NIC National Examinations, proctors and examiners are required to adhere to the following standards:

- With the exception of verbal instructions, proctors and examination administration personnel are NOT allowed to speak with candidates.
- If a candidate experiences an emergency situation, they may notify the proctor by raising their hand.

Prohibited Items

- The following provides examples of materials and actions that are prohibited in the examination room during the examination administration:
 - Possession of cellular phones, watches (of any kind), pagers, tablets, computers, projectors, cameras,
 or any other electronic or recording devices, printed materials, or handwritten notes.
 - Purses, bags, coats, hats, and any other personal items not directly needed to complete the examination, are not allowed.
- Communicating to other candidates or any examiner.
- Exhibiting disruptive behavior. The above referenced items or actions are not an exhaustive list.

Failure to comply with any of these conditions or exhibiting ANY behavior that suggests an effort to cheat will result in immediate dismissal from the examination and the candidates' actions reported to the proper authorities.

NAIL TECHNOLOGY WRITTEN PRACTICAL EXAMINATION CONTENT OUTLINE

Domain Details

The following outlines the scope of content covered by the NIC National Nail Technology Written Practical Examination. The percentages represent the percentage of items from each domain. The examination contains 60 items, of which 50 items are weighted and contribute to the candidate's final score.

- I. Scientific Concepts (40%)
 - A. Infection Control and Safety Practices
 - 1. Recognize and utilize infection control principles
 - a. Process of infection control (e.g., dispensing products, disposal of materials)
 - 2. Differentiate between single- and multi-use tools
 - 3. Recognize when cross-contamination occurs
 - 4. Apply blood exposure procedures
 - 5. Identify adverse reactions to products or services
 - 6. Identify ways to prevent work injuries (e.g., ventilation, ergonomics)
 - B. Anatomy and Physiology
 - 1. Identify functions, parts, and structure of the:
 - a. nails
 - b. skin
 - 2. Recognize disorders and diseases of the:
 - a. nails
 - b. skin
 - 3. Recognize signs and symptoms of disorders, diseases, and conditions of the:
 - a. nails
 - b. skin
- II. Nail Technology Procedures (60%)
 - A. Nail Technology Procedures Client Consultation and Documentation
 - 1. Identify elements of a client consultation and documentation
 - 2. Evaluate condition of client's nails and skin
 - 3. Recognize conditions that would prohibit service (contraindications)
 - 4. Determine services or products

- B. Nail Technology Procedures Nail Service Tools
 - 1. Identify purpose and function of:
 - a. Nail equipment (e.g., electric file, pedicure basin)
 - b. Nail implements (e.g., nail clippers, cuticle pusher)
 - c. Nail supplies and materials (e.g., cotton, buffer)
 - d. Nail products (e.g., polish, lotion)
 - 2. Follow practices for safe use of tools
- C. Nail Technology Procedures Nail Service Preparation
- D. Nail Technology Procedures Manicure and Pedicure Services
 - 1. Perform procedures for basic manicure and or pedicure service
 - 2. Recognize purpose and procedure for add-on services
 - a. Paraffin
 - b. Masks and essential oils
 - c. Gel polish
 - d. Thermal (e.g., stone, towel)
- E. Nail Technology Procedures Perform Application/Maintenance and Removal for Nail Enhancement Services
 - 1. Nail tip
 - 2. Acrylics
 - 3. Light-cured gels
 - 4. Powder dip
- F. Nail Technology Procedures Perform Post-Service Procedures

NATIONAL NAIL TECHNOLOGY WRITTEN PRACTICAL EXAMINATION SAMPLE QUESTIONS

The following sample questions are similar to those on the NIC National Nail Technology Written Practical Examination. Each question is followed by four answer options. Only one option is correct. Correct answers (keys) are listed along with the sample questions.


- 1. During a gel polish manicure, the client says they are having an allergic reaction, although they had not disclosed any allergies on the client consultation form. What should the practitioner do?
 - A. Discard the product
 - B. Diagnose the cause
 - C. Discontinue use of the product
 - D. Cleanse the nails with alcohol
- 2. What is the FIRST step in performing a manicure?
 - A. Shape the nails
 - B. Soften the cuticles
 - C. Clean under free edge
 - D. Remove old polish
- 3. A client appears with a yellow-green spot under an artificial nail. What is the cause of this problem?
 - A. Tinea
 - B. Corrugations
 - C. Carcinogen
 - D. Bacteria

Table 1: Answer Key

Item	Key
1	С
2	D
3	D
4	A, C
5	С

4. Please select all images of multi-use items.



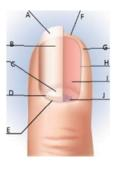








5. Select the lunula in the image provided.



NATIONAL-INTERSTATE COUNCIL OF STATE BOARDS OF COSMETOLOGY (NIC) REFERENCES

This list provides the references used to develop and support the content covered in the NIC National Nail Technology examinations. References will be the same across exam types for each exam. Candidates are responsible for using these most updated versions of references, as these editions were used to reference test material.

Standard

Milady Standard Nail Technology 8th Edition + Foundations

Copyrighted 2020

2020, 8th Edition

ISBN: 9780357446867

 $Contact:\ Info@Milady.com\ www.Milady.com$

Pivot Point Fundamentals: Nails, (101N - 107N); ©2022 Pivot Point International, Inc.

Copyrighted 2022

1st Edition, 1st Printing, December 2022

ISBN 978-1-957642-06-2

Pivot Point International, Inc. https://www.pivot-point.com/shop/

Contact: info@pivot-point.com; 847-886-0500, Ext. 7399

Tammy Taylor Guide to Manicuring and Advanced Nail Technology - Edition III

Copyrighted 2022

2022, Edition III

ISBN: 978-0-578-25977-2 (Instructor) ISBN: 978-0-578-25978-9 (Student)

Tammy Taylor Nails, Inc. Established 1983 www.tammytaylornails.com

Contact: Education@tammytaylornails.com; 800-938-2669 Ext. 323

Today's Class: Nail Technician

Copyrighted 2016

2016 Edition

Melior, Inc. https://www.todaysclass.com/index.html

877 - 224 - 0435

Supplemental

Nails - Exhibits of Art

Copyrighted 2007

2007, 1st Edition

CLIC International 2014

Salon Fundamentals Nails

Copyrighted 2013

2013, 1st Edition, 10th printing, June 2013

Pivot Point International, Inc. www.pivot-point.com

Contact: info@pivot-point.com; 847-886-0500, Ext. 7399

Salon Fundamentals Nails

Copyrighted 2011

2011, 1st Edition, 7th Printing, October 2011

Pivot Point International, Inc. www.pivot-point.com

Contact: info@pivot-point.com; 847-886-0500, Ext. 7399

Copyright 2020 National-Interstate Council of State Boards of Cosmetology, Inc.